## India's Place in the COVID-19 World - An Infographic Essay

Compiled by Sahibpreet Kaur, Research Associate, RGICS



This was in April. In May, the GoI announced a much bigger stimulus package, stated to be of Rs 20 Trillion, but in practice including a lot of schemes which are not really part of stimulus.

Source: https://www.economist.com/sites/default/files/images/print-edition/20200404\_FNC100.png



A man dresses up as Yama, the Hindu God of Death, to urge people to stay indoors and create awareness about the Coronavirus pandemic.

#	Country, Other	Total Cases ↓	New Cases J↑	Total Deaths 1	New Deaths 🕸	Total Recovered 1	Active Cases	Serious,	Tot Cases/	Deaths/ 1M pop ↓↑	Total Tests 🕠	Tests/ 1M pop ↓↑
П	World	9,037,142	+128,587	469,595	+3,329	4,796,298	3,771,249	54,721	1,159	60.2		
1	USA	2,355,799	+25,221	122,246	+266	978,591	1,254,962	16,495	7,118	369	28,451,892	85,971
2	Brazil	1,086,990	+16,851	50,659	+601	543,186	493,145	8,318	5,115	238	2,409,830	11,339
3	Russia	584,680	+7,728	8,111	+109	339,711	236,858	2,300	4,006	56	16,998,453	116,481
4	India	426,910	+15,183	13,703	+426	237,252	175,955	8,944	309	10	6,807,226	4,934
5	<u>UK</u>	304,331	+1,221	42,632	+43	N/A	N/A	379	4,484	628	7,890,145	116,243
6	Spain	293,352	+334	28,323	+1	N/A	N/A	617	6,274	606	5,162,909	110,426
7	Peru	254,936	+3,598	8,045	+184	141,967	104,924	1,143	7,735	244	1,504,209	45,641
8	Chile	242,355	+5,607	4,479	+184	200,569	37,307	1,996	12,681	234	963,708	50,426
9	<u>ltaly</u>	238,499	+224	34,634	+24	182,893	20,972	148	3,944	573	4,984,370	82,435

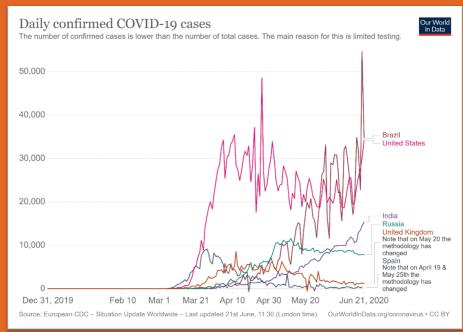
Source: https://www.worldometers.info/coronavirus/

COVID-19 profile of India as on 21st June, 2020. India became the fourth most affected country by COVID-19 as cases rose to 297,001 on June 11, 2020.



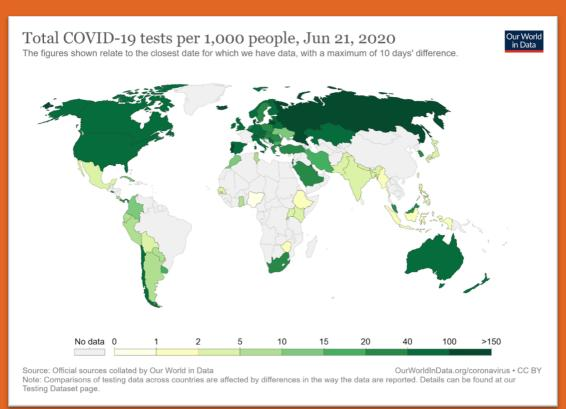
People maintain social distancing norms as they buy vegetables at a makeshift market in a stadium during a 21-day nationwide lockdown in Vijaywada, Anddhra Pradesh.

Source: Reuters



India had the third highest new confirmed cases as of 21st June, 2020.

Source: https://www.worldometers.info/coronavirus



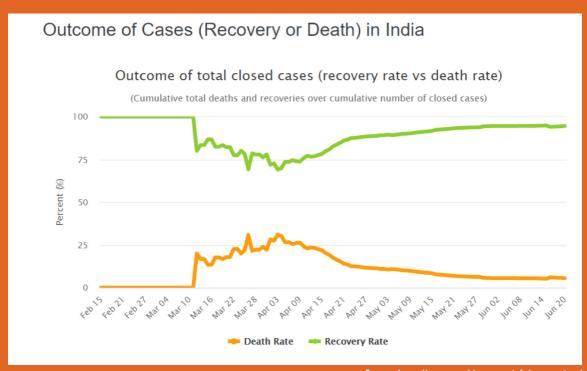
Source: https://www.worldometers.info/coronavirus/

India had conducted 69,50,493 tests as on 21st June, 2020, the fourth highest number of tests in the world. But relative to its population, the testing rate stood at 4.93 tests per 1000 as per ICMR data, similar to other South Asian countries, but much less than several European and North American nations.



Source: PTI

Registration for COVID-19 test at DDR municipal Indoor Stadium, 5th phase in Vijaywada.



Source: https://www.worldometers.info/coronavirus/

The recovery rate of COVID-19 patients was 95% and the death rate 5% as on 21st June, 2020.

